

From Grässlin by Intermatic®, an easy, versatile, innovative, and affordable way to reduce defrost cycles by 40% or more per day.





Generate energy savings in the food service industry with the new **XCUBE**.

Designed by Grässlin by Intermatic®, this Adaptive Defrost Refrigeration Module for commercial walk-in coolers and freezers puts the chill on unnecessary defrost cycles and provides some refreshing savings on utility bills. Innovative, smart-sensing technology continuously monitors evaporator coil temperatures in walk-in coolers and freezers and only allows defrosting when necessary at the next programmed timer interval.



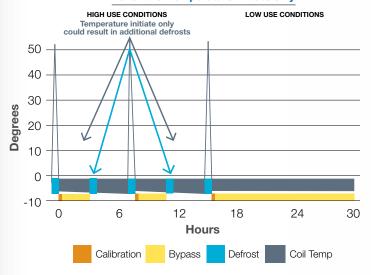
Greater Energy Efficiency with a Time and Temperature Combination.

Running unnecessary defrost cycles in commercial walk-in coolers and freezers is impacting the utility bills of commercial food service businesses. Now there's a better way. Simply retrofit a Grässlin DTAV40 Defrost Timer with the ICUBE™ Module for smart, energy-efficient control of commercial walk-in coolers and freezers. The ICUBE™ Module uses adaptive defrost control algorithms to continuously monitor

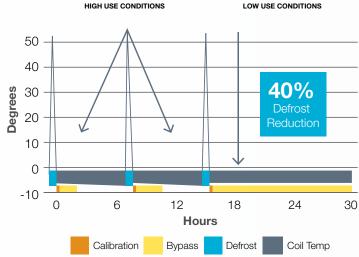
the conditions of the evaporator coil and only defrosts when necessary at the next programmed interval. Time scheduling is especially important during busy periods in food service, such as the lunchtime rush. The example below compares defrost cycles during high usage periods with a temperature-initiated only control versus the ICUBE™ Module with a DTAV40 Defrost Timer.



Benefit vs. Temperature initiate only



Defrost only when needed with ICUBE™ **module**



Defrost cycles during high-usage times with a temperature-only initiated control.

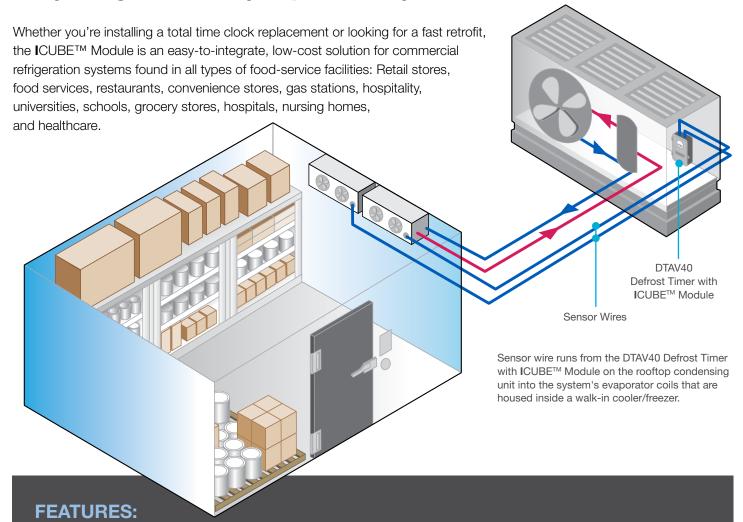
With temperature-initiated controls, defrost cycles can run unnecessarily during high-usage periods which can result in frequent defrosting and efficiency loss from prolonged pull down durations. This is due to the exterior ambient air infiltrating the box and making contact with the evaporator coil, creating a frost load condition.

Defrost cycles during high-usage times with the ICUBETM Module.

When paired with a Grässlin DTAV40 Defrost Timer, the ICUBE™ Module utilizes a time/temperature hybrid methodology which maintains the timer scheduling aspect which would in effect temporarily delay a defrost to initiate at an optimal low usage time.

ICUBE[™] Module = EASY² for Contractors.

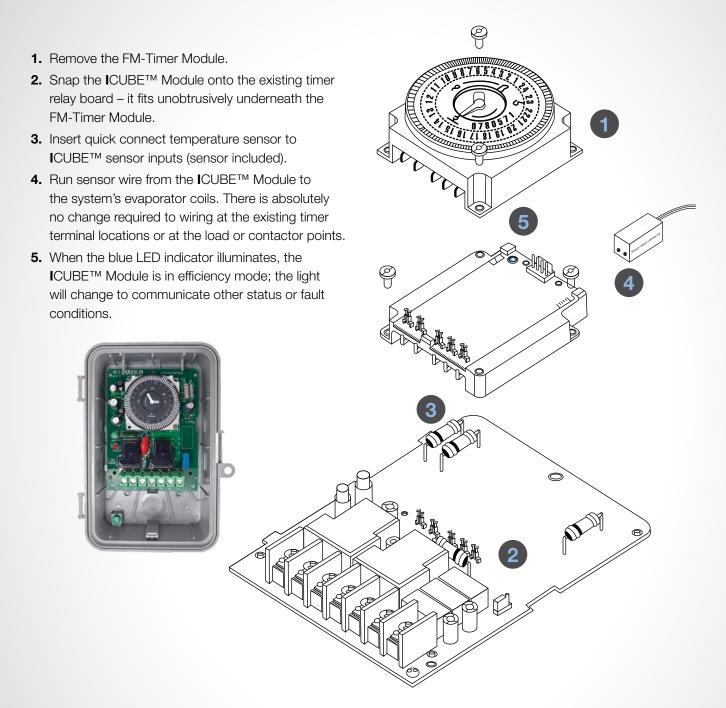
Easy integration. Easy expandability.



- EASY Assembles directly into existing Grässlin DTAV40 Time Initiated, Temperature, Pressure, or Time Terminated Defrost Timers.
- INNOVATIVE Demand defrost; only defrosts evaporator coils when necessary.
- SMART LED indicator conveys status and fault conditions, including efficiency mode and probe fault.
- RELIABLE Maintains the timer's scheduling to reduce frequent defrost initiations during high usage times.

- **EXPANDABLE** Reaches remote condensing units up to 400 ft with typical field-used 18 gauge shielded or unshielded wire.
- VERSATILE Four sensor inputs accommodate up to four evaporators or multiple sensor locations for larger coils.
- THIN Simply install the module right underneath
 the existing DTAV40 FM-Timer Module and run the
 sensing wire from the ICUBE™ Module inputs to
 the evaporator coils (sensor wire runs through
 existing conduit); there's no need to change any
 other wiring in the system.

Retrofitting the ICUBE™ Module to a Grässlin DTAV40 Defrost Timer:



Model #	Description	
DDFM	ICUBE™ Adaptive Defrost Refrigeration Module with Sensor	
DDT40	Adaptive Defrost Refrigeration Time Control with ICUBE™ Module, Sensor, and Type 3R Enclosure	
178GR10K-1	Additional Separate Sensor Accessory (for Multiple Evaporator Applications)	

ICUBE[™] Module = SAVINGS² for the Food Service Industry.

Save on energy. Realize a rapid payback.

Increasing food prices and volatile energy costs are biting into the profit margins of food service businesses. The simple addition of the energy-saving ICUBETM Module to a walk-in cooler or freezer can significantly impact a building owner's savings by reducing utility bills and delivering a fast return on investment. The ICUBETM Module pairs with a Grässlin DTAV40 Defrost Timer to monitor based on both time and temperature.

The timer scheduling function delays defrosts during those hectic in-and-out of the freezer periods and delays them to a low usage optimal time, such as when the kitchen is closed. Skipping unnecessary defrost cycles greatly reduces energy consumption. Since the ICUBETM Module helps curtail the drain on the power grid during times of congestion, implementing this type of control could also provide an opportunity for even greater savings for businesses that participate in demand response programs.

Add up the savings

Compare the kilowatt hours at two restaurants: Both locations use two evaporators with 1500 watt electric defrost heaters that run 365-days. With the ICUBE™ Module, average usage per day decreases (per hour) and kilowatt hours are reduced. In this example, kilowatts decrease by 876-hours, generating a \$150 annual cost savings and an ROI of just over 1-year.

2 2 1 0 9 8 8 9 0 1 2 1 0 9 8 8 9 0 1 2 3 3 3 4 5 6 7 6 5 4 3 4 5 6 7 7 6 5 4 3 8 8 9 0 1 2 3 3 3 4 5 6 7 7 6 5 4 3 8 8 9 0 1 2 3 3 3 4 5 6 7 7 7 6 5 4 3 8 8 9 0 1 2 3 3 3 4 5 6 7 7 7 6 5 4 3 8 8 9 0 1 2 3 3 3 3 4 5 6 7 7 7 6 5 4 3 8 9 0 1 2 3 3 3 3 4 5 6 7 7 7 6 5 4 3 3 3 3 4 5 6 7 7 7 6 5 4 3 3 3 3 4 5 6 7 7 7 6 5 4 3 3 3 3 4 5 6 7 7 7 6 5 4 3 3 3 3 4 5 6 7 7 7 6 5 4 3 3 3 3 4 5 6 7 7 7 6 5 4 3 3 3 3 4 5 6 7 7 7 6 5 4 3 3 3 3 4 5 6 7 7 7 6 5 4 3 3 3 3 4 5 6 7 7 7 6 5 4 3 3 3 3 4 5 6 7 7 7 6 5 4 3 3 3 3 4 5 6 7 7 7 6 5 4 3 3 3 3 4 5 6 7 7 7 6 5 4 3 3 3 3 4 5 6 7 7 7 7 6 5 4 3 3 3 3 4 5 6 7 7 7 7 6 5 4 3 3 3 3 4 5 6 7 7 7 7 6 5 4 3 3 3 3 4 5 6 7 7 7 7 6 5 4 3 3 3 3 3 4 5 6 7 7 7 7 6 5 4 3 3 3 3 3 4 5 6 7 7 7 7 6 5 4 3 3 3 3 3 4 5 6 7 7 7 7 6 5 4 3 3 3 3 4 5 6 7 7 7 7 6 5 4 3 3 3 3 4 5 6 7 7 7 7 6 5 4 3 3 3 3 4 5 6 7 7 7 7 6 5 4 3 3 3 3 4 5 6 7 7 7 7 6 5 4 3 3 3 3 3 4 5 6 7 7 7 7 6 5 4 3 3 3 3 3 4 5 6 7 7 7 7 6 5 4 3 3 3 3 3 4 5 6 7 7 7 7 6 5 4 3 3 3 3 3 4 5 6 7 7 7 7 6 5 4 3 3 3 3 3 4 5 6 7 7 7 7 6 5 4 3 3 3 3 3 3 3 3 3 3 3 3 3 3 3 3 3 3				
Calculate Kilowatt Hours				
Watts	3,000.00			
Average usage per day (in hours)	2.00			
Number of days used	365.00			
Cost per KWH	0.17			
Output				
Kilowatt hours	2,190.00			
COST	\$372.30			

2 2 1 0 9 8 8 9 0 1 2 1 0 9 8 8 9 0 1 2 3 3 3 4 5 6 7 7 6 5 4 3 8 8 9 0 1 2 2 1 0 9 8 7 7 6 5 4 3 8 8 9 0 1 2 2 1 0 9 8 7 7 6 5 4 3 8 8 9 0 1 2 2 1 0 9 8 7 7 7 6 5 4 3 8 8 9 0 1 2 2 1 0 9 8 7 7 7 6 5 4 3 8 8 9 0 1 2 2 1 0 9 8 7 7 7 6 5 4 3 8 8 9 0 1 2 2 1 0 9 8 7 7 7 6 5 4 3 8 8 9 0 1 2 2 1 0 9 8 7 7 7 6 5 4 3 8 8 9 0 1 2 2 1 0 9 8 7 7 7 6 5 4 3 8 8 9 0 1 2 2 1 0 9 8 7 7 7 6 5 4 3 8 8 9 0 1 2 2 1 0 9 8 7 7 7 6 5 4 3 8 8 9 0 1 2 2 1 0 9 8 7 7 7 6 5 4 3 8 8 9 0 1 2 2 1 0 9 8 7 7 7 6 5 4 3 8 8 9 0 1 2 2 1 0 9 8 7 7 7 6 5 4 3 8 8 9 0 1 2 2 1 0 9 8 7 7 7 6 5 4 3 8 8 9 0 1 2 2 1 0 9 8 7 7 7 6 5 4 3 8 8 9 0 1 2 2 1 0 9 8 7 7 7 6 5 4 3 8 8 9 0 1 2 2 1 0 9 8 7 7 7 6 5 4 3 8 8 9 0 1 2 2 1 0 9 8 7 7 7 6 5 4 3 8 9 0 1 2 2 1 0 9 8 7 7 7 6 5 4 3 8 9 0 1 2 2 1 0 9 8 7 7 7 6 5 4 3 8 9 0 1 2 2 1 0 9 8 7 7 7 6 5 4 3 8 9 0 1 2 2 1 0 9 8 7 7 7 6 5 4 3 8 9 0 1 2 2 1 0 9 8 7 7 7 6 5 4 3 8 9 0 1 2 2 1 0 9 8 7 7 7 6 5 4 3 8 9 0 1 2 2 1 0 9 8 7 7 7 6 5 4 3 8 9 0 1 2 2 1 0 9 8 7 7 7 6 5 4 3 8 9 0 1 2 2 1 0 9 8 7 7 7 6 5 4 3 8 9 0 1 2 2 1 0 9 8 7 7 7 6 5 4 3 8 9 0 1 2 2 1 0 9 8 7 7 7 6 5 4 3 8 9 0 1 2 2 1 0 9 8 7 7 7 6 5 4 3 8 9 0 1 2 2 1 0 9 8 7 7 7 6 5 4 3 8 9 0 1 2 2 1 0 9 8 7 7 7 6 5 4 3 8 9 0 1 2 2 1 0 9 8 7 7 7 6 5 4 3 8 9 0 1 2 2 1 0 9 8 7 7 7 6 5 4 3 8 9 7 7 7 6 5 4 3 8 9 7 7 7 6 5 4 3 8 9 7 7 7 7 6 5 4 3 8 9 7 7 7 7 6 5 4 3 8 9 7 7 7 7 6 5 4 3 8 9 7 7 7 7 7 7 7 7 7 7 7 7 7 7 7 7 7 7			
Calculate Kilowatt Hours			
Watts	3,000.00		
Average usage per day (in hours)	1.20		
Number of days used	365.00		
Cost per KWH	0.17		
Output			
Kilowatt hours	1,314.00		
COST	\$223.38		



Calculate your Energy Savings

Use our online Energy Savings Calculator tool to easily determine your company's potential for saving money when you install an energy-efficient Intermatic control solution.



ACHIEVE "GREEN" GOALS.

More and more patrons are seeking establishments that support sustainability efforts. Installing the ICUBE™ Module at your facility helps contribute to a reduction in annual greenhouse gas and CO2 emissions — supporting your "green" initiatives and deepening loyalty with your clientele and the community. Every building adds up to make a big impact. 50,000 installed Demand Defrost Controls reduce CO2 emissions by 15,101 metric tons. This is equivalent to:



Removing 3179 passenger vehicles from the roads



Eliminating 5,413 tons of landfill waste



Conserving 1.7 million gallons of gasoline



Lighting Controls | Surge Protection | Weatherproof | Photocontrols | Timers | Defrost/Refrigeration Controls

Intermatic Incorporated 7777 Winn Road Spring Grove IL 60081 (815) 675 7000

©2015 Intermatic #300GR10116



